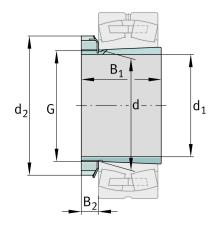
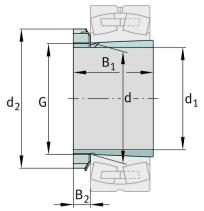
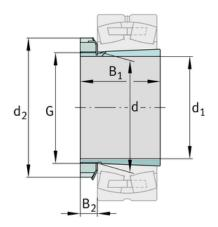
SCHAEFFLER



Technical information







Dimensions

d	75 mm	Bore diameter bearing
d ₂	98 mm	Outside diameter nut
B ₂	14,5 mm	Width nut and lock
	1,143 kg	Weight

Main Dimensions & Performance Data

d ₁	65 mm	bore diameter
G	M75x2	Thread
B ₁	73 mm	sleeve length

Additional information

KM15	Locknut	
MB15	Fuse	
1:12	Taper	

