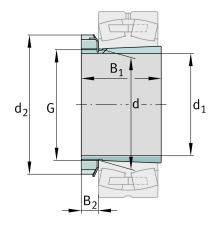
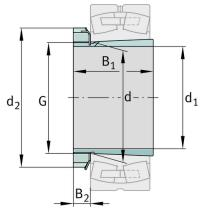
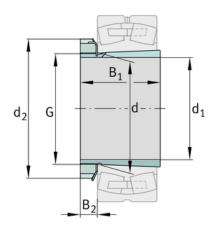
# SCHAEFFLER



## Technical information







#### Dimensions

d	65 mm	Bore diameter bearing
d <sub>2</sub>	85 mm	Outside diameter nut
B <sub>2</sub>	13,5 mm	Width nut and lock
	0,55 kg	Weight

## Main Dimensions & Performance Data

d <sub>1</sub>	60 mm	bore diameter
G	M65x2	Thread
B <sub>1</sub>	65 mm	sleeve length

### Additional information

KM	/13	Locknut
ME	313	Fuse
1:1	12	Taper

