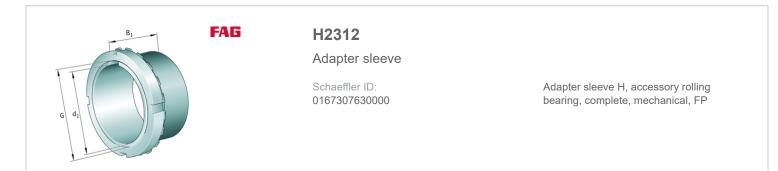
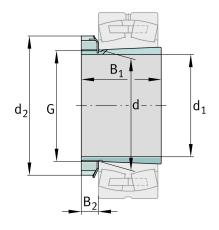
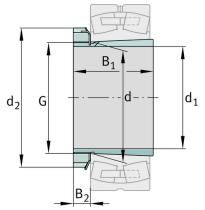
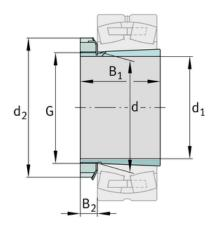
## SCHAEFFLER



Technical information







## Dimensions

d	60 mm	Bore diameter bearing
d <sub>2</sub>	80 mm	Outside diameter nut
B <sub>2</sub>	12,5 mm	Width nut and lock
	0,52 kg	Weight

## Main Dimensions & Performance Data

d <sub>1</sub>	55 mm	bore diameter	
G	M60x2	Thread	
B <sub>1</sub>	62 mm	sleeve length	

## Additional information

KM12	Locknut	
MB12	Fuse	
1:12	Taper	

