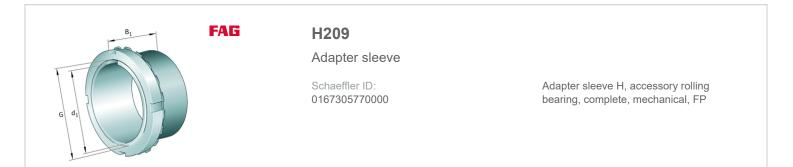
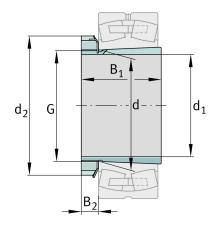
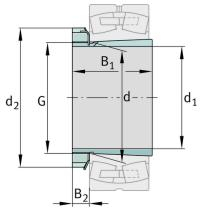
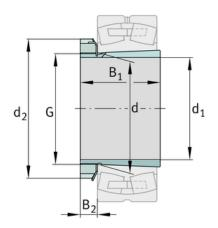
SCHAEFFLER



Technical information







Dimensions

| d | 45 mm | Bore diameter bearing |
|----------------|----------|-----------------------|
| d ₂ | 65 mm | Outside diameter nut |
| B ₂ | 11,25 mm | Width nut and lock |
| | 0,233 kg | Weight |

Main Dimensions & Performance Data

| d ₁ | 40 mm | bore diameter |
|----------------|---------|---------------|
| G | M45x1,5 | Thread |
| B ₁ | 33 mm | sleeve length |

Additional information

| KM9 | Locknut |
|------|---------|
| MB9 | Fuse |
| 1:12 | Taper |

